CAHIER D'ÉTUDES WORKING PAPER

N° 170

POPULATION AGEING AND THE PUBLIC FINANCE BURDEN OF DEMENTIA: A SIMULATION ANALYSIS

MARÍA NOEL PI ALPERIN, MAGALI PERQUIN AND GASTÓN A. GIORDANA

JANUARY 2023



Population ageing and the public finance burden of dementia: A simulation analysis*

María Noel Pi Alperin¹, Magali Perquin² and Gastón A. Giordana³

January 2023

Abstract: This paper uses long-term population projections to study the evolution of dementia in Luxembourg through 2070, as well as its impact on public expenditure through healthcare and long-term care. We extend the Giordana and Pi Alperin (2022) model by adding an algorithm to identify individuals suffering from dementia. This allows us to simulate dementia prevalence among individuals aged 50 and more in several scenarios incorporating alternative hypotheses about risk factors, new treatments and comorbidities (including long-run effects of COVID-19). Public health policies reducing stroke and hypertension risk could lower dementia prevalence by 17% and public expenditure on healthcare for dementia patients by a similar amount. A new treatment extending the mild dementia phase could nearly double prevalence by 12% to 24% in the medium term and public expenditure on dementia healthcare by 6% to 12%. Public expenditure on long-term care for dementia patients would increase even more, generally doubling by 2070.

Keywords: Dementia, Dynamic micro-simulation, Healthcare, Health-related public expenditure, Long-term care, Luxembourg, SHARE.

JEL classification: D3, H30, I10, I12, I13, I18

This paper is also available as LISER working paper.

^{*} This paper should not be reported as representing the views of the BCL or the Eurosystem. The views expressed are those of the authors and may not be shared by other research staff or policymakers in the BCL or the Eurosystem.

¹ Luxembourg Institute of Socio-Economic Research. Corresponding author: 11, Porte des Sciences, L-4366 Esch-sur-Alzette, Luxembourg. E-mail: MariaNoel.PiAlperin@liser.lu

² Luxembourg Institute of Health. Department of Precision Health

³ Banque centrale du Luxembourg

Acknowledgement: This paper uses data from SHARE Waves 5, 6 and COVID-19 Survey 2 (10.6103/SHARE.w5.700, 10.6103/SHARE.w6.700), see Börsch-Supan et al. (2013) for methodological details. *The SHARE data collection has been funded by the European Commission through FP5 (QLK6-CT-2001-00360), FP6 (SHARE-13: RII-CT-2006-062193, COMPARE: CIT5-CT-2005-028857, SHARELIFE: CIT4-CT-2006-028812), FP7 (SHARE-PREP: GA N°211909, SHARE-LEAP: GA N°227822, SHARE M4: GA N°261982) and Horizon 2020 (SHARE-DEV3: GA N°676536, SERISS: GA N°654221) and by DG Employment, Social Affairs & Inclusion. Additional funding from the German Ministry of Education and Research, the Max Planck Society for the Advancement of Science, the U.S. National Institute on Aging (U01_AG09740-13S2, P01_AG005842, P01_AG08291, P30 AG12815, R21 AG025169, Y1-AG-4553-01, IAG BSR06-11, OGHA 04-064, HHSN271201300071C) and from various national funding sources is gratefully acknowledged (see www.share-project.org).*

We give special thanks to Paolo Guarda for his careful reading and detailed suggestions. In addition, we would like to thank Jean-Pierre Schoder and Sergio Marx for useful comments.

Non- technical summary

Population ageing will have an impact on economic growth, public finances and monetary policy. This paper focuses on the impact of ageing on the prevalence of dementia in the population, implying substantial increases in public expenditure for healthcare and long-term care. In Luxembourg, more than 1.25% of the population was affected by dementia in 2020, accounting for 20.6% of all beneficiaries of long-term care. This percentage is projected to almost double, reaching 2.44% of the population in 2050, which would exceed the average increase in dementia prevalence across European countries.

We combine long-term population projections with micro-simulations to study the evolution of dementia in Luxembourg up to 2070, as well as its impact on public expenditure through the costs of healthcare and long-term care. We extend our previous work by adding an algorithm to identify individuals suffering from dementia. This allows us to simulate dementia prevalence in several scenarios incorporating different hypotheses about risk factors, new treatments and comorbidities (including long-run effects of COVID-19). Each scenario includes projections of public expenditure on healthcare and long-term care for patients suffering from dementia.

In our benchmark projections, the share of individuals older than 50 suffering from dementia grows from 3.9% in 2021 to 5.3% in 2070, with associated public expenditure reaching 1.4% of projected GDP. Simulation results indicate that public health policies that reduced the risk of stroke and hypertension could lower the number of individuals suffering from dementia by 17% and associated public expenditure by 0.8% of GDP in 2070. A new treatment extending the mild dementia phase could increase patients' life expectancy, but would nearly double the number of individuals in treatment, raising the associated healthcare costs to 3.2% of GDP. Finally, medical evidence suggests that past exposure to COVID-19 could raise the probability of contracting dementia in the future. In the medium-term, this could raise the number of dementia patients by 12% to 24%, depending on the strength of the link, potentially increasing public expenditure by 1.1% of GDP in 2070.

Given the extent of uncertainty at such long horizons, these simulation results should not be considered forecasts, but only illustrations of how our tool can be used to quantify the effects of different hypotheses. Our results may require revisions when Eurostat releases new long-term population projections in 2023.

Résumé non-technique

Le vieillissement de la population aura un impact sur la croissance économique, les finances publiques et la politique monétaire. Cet article se concentre sur comment le vieillissement agira sur le nombre de personnes affectées par la démence, ce qui entrainera des augmentations substantielles de la dépense publique en matière de soins de santé et d'assurance dépendance. Au Luxembourg, plus de 1,25 % de la population était touchée par la démence en 2020, soit 20,6 % de l'ensemble des bénéficiaires de l'assurance dépendance. En 2050, ce pourcentage devrait presque doubler pour atteindre 2,44 % de la population, une progression plus rapide que la moyenne à travers les pays européens.

Nous combinons des projections démographiques à long terme avec des micro-simulations pour étudier l'évolution du nombre de personnes affectées par la démence au Luxembourg jusqu'en 2070, ainsi que son impact sur les finances publiques. Nous adaptons notre précèdent travail en ajoutant un algorithme pour identifier les individus touchés par la démence. Cela nous permet de simuler l'évolution de leur nombre dans plusieurs scénarios intégrant différentes hypothèses concernant des facteurs de risque, des nouveaux traitements et des comorbidités (y compris les effets à long terme de la COVID-19). Pour chaque scénario, nous calculons l'impact sur la dépense publique en matière de soins de santé et d'assurance dépendance.

Selon nos résultats, la part des personnes âgées de 50 ans et plus qui sont affectées par la démence passerait de 3,9 % en 2021 à 5,3 % en 2070, les dépenses publiques y associées atteindraient 1,4 % du PIB projeté. En outre, les résultats suggèrent que des politiques de santé publique qui réduisent des facteurs de risque, tels que l'hypertension ou les accidents vasculaires cérébraux, diminueraient de 17 % le nombre de personnes atteintes de démence en 2070, ce qui réduirait la dépense publique de 0,8 % du PIB. Un nouveau traitement permettant de prolonger le premier stade de la démence pourrait augmenter l'espérance de vie des patients, mais doublerait le nombre d'individus sous traitement, portant la dépense publique associée en matière de santé à 3,2 % du PIB. Enfin, des études médicaux suggèrent que l'exposition à la COVID-19 pourrait augmenter la probabilité de développer la démence de 12 % à 24 %, selon le degré d'association entre COVID-19 et démence. Sous ce scénario, les coûts des soins pour les patients atteints de démence pourraient augmenter la dépense publique en matière de santé et d'assurance dépendance de 1,1 % du PIB en 2070.

Compte tenu de l'étendue de l'incertitude à des horizons aussi longs, ces résultats de simulation ne doivent pas être considérés comme des prévisions, mais uniquement des illustrations de la manière dont notre outil peut être utilisé pour quantifier les effets de différentes hypothèses. Nos résultats pourraient nécessiter des révisions lorsque l'Eurostat publiera de nouvelles projections démographiques à long terme en 2023.

1. Introduction

Dementia represents a global health challenge that will continue to grow for decades to come (World Alzheimer Report, 2015). The progressive ageing of the EU population (21% aged over 65 in 2021; Eurostat, 2020) and the increase in life expectancy make dementia, a major contributor to disability among the elderly, one of the most prevailing chronic neurological disorders.

Dementia covers a group of symptoms associated with a progressive decline of brain functions, such as memory, understanding, judgement, orientation, language, comprehension, calculation, and learning capacity. The consistent feature of the dementia syndrome is that patients depend on caregivers as well as health services. Therefore, dementia has a significant impact on public expenditure for healthcare and for long-term care (Ganguli et al., 2005; Xie et al., 2008; Jönsson and Wimo, 2009). Public health policies that could limit the burden of dementia on public healthcare systems would contribute to ensuring the long-term sustainability of public finances.

To evaluate the social and economic burden of dementia for present and future generations, several studies have estimated the cost in different European countries (e.g., Scuvee-Moreau et al., 2002; Rigaud et al., 2003; Francois et al., 2004; Atance Martinez et al., 2004; Lopez-Bastida et al., 2006; Wolstenholme et al., 2002; Livingston et al., 2004). These studies covered the cost of formal care, i.e. resources used in medical settings (hospitals) and non-medical settings (nursing homes), as well as informal care given at home (including housework). Some studies focused on cost drivers in one specific year (e.g. gender, age, and dementia stage). Others concentrated on costs in the long- run. For instance, Meijer et al. (2022) estimated the direct and indirect economic costs attributable to dementia in eleven European countries using SHARE data. Braun et al. (2020) simulated the cost of dementia in Austria over a period of ten years, accounting for the severity and progression of the syndrome. Connolly et al. (2014) estimated the annual cost of dementia in Ireland in 2010 taking into consideration formal and informal care, medication and long stays in hospital and nursing homes. They found that almost half of total costs from dementia patients living within a community is attributable to informal care provided by family and friends. Using German data, Leicht et al. (2013) analysed the predictors of dementia costs, with the principal determinant being the impairments in instrumental and non-instrumental activities of daily life.

While most articles focused on the cost of dementia per patient, to our knowledge, this is the first study estimating the long-term effect of dementia on public expenditure for healthcare or long-term care. Such an effect depends, among other factors, on the evolution of dementia incidence. In the absence of a medical cure for dementia, the main way to reduce its incidence is to address underlying risk and protective factors (e.g., hyper-cholesterol, hypertension, diabetes, education, cardiovascular diseases) (Chen et al. 2009).

In this paper, we used micro-simulations to produce long-term projections for the prevalence of dementia in Luxembourg, as well as projections of total public expenditure on healthcare and long-term care for dementia patients. In Luxembourg, a small and wealthy country in Western Europe, more than 1.25% of the population is affected by dementia, which represents 20.6% of all beneficiaries of long-term care (IGSS, 2020). This share is projected to almost double through 2050 to reach 2.44% of the population, exceeding the average increase in dementia prevalence across European countries (Alzheimer Europe, 2019), while population is projected to grow 23%. To

analyse the impact of dementia on public finances, we extended the model that Giordana and Pi Alperin (2022) developed to simulate trends in public expenditure on healthcare and on long-term care, by adding an algorithm to identify individuals suffering from dementia. We designed this algorithm to cover the entire spectrum of dementia severity, including the different stages of the syndrome. We then simulated the evolution of dementia prevalence among individuals aged 50 and more in scenarios reflecting different hypotheses about medical progress, risk factors and comorbidities (including long-run effects of COVID-19). In each scenario, we projected health-related public expenditure on patients suffering from dementia.

The remainder of the paper is organized as follows. Section 2 briefly presents the main characteristics of the dementia syndrome. Section 3 describes the data used in the paper, as well as the empirical model that served to run the simulations. The different scenarios analyzed and results are presented in Section 4. Section 5 provides a discussion and Section 6 concludes.

2. Dementia: characteristics and stages

Dementia is a clinical syndrome, with various causes, progressively leading to diffuse brain dysfunction. Dementia types are classified according to their pathogenic origins, mainly clinical presentation and progression, as well as etiology and age at onset. Among the different types, degenerative dementia due to Alzheimer's disease (AD) is the most common, accounting for around 60% to 70% of all cases (Fratiglioni et al., 2000). Non-degenerative dementias type include those dementias due to traumatic, endocrine, metabolic, nutritional, toxic, infective, and immunological causes such as vascular dementia, dementias due to Lewy bodies, and frontotemporal dementia. Other less frequent causes of non-degenerative dementia include Huntington's disease, Korsakoff syndrome, Creutzfeldt-Jakob disease, multiple sclerosis, motor neuron disease, acquired immunodeficiency syndrome, AIDS (Knopman et al., 2006). Lastly, SARS-CoV-2 infection has been suggested as a potential cause for dementia resulting from neurological damage (Azarpazhooh et al., 2020). Mixed forms often co-exist, e.g. AD and vascular dementia or AD and dementia with Lewy bodies (NICE, 2007).

The progression of dementia is marked by several stages, commonly allocated based on symptomatology. Comprehensive seven-stage descriptions are provided by the Global Deterioration Scale (Reisberg et al., 1982), based on cognitive decline, and by the Functional Assessment Staging Test (Sclan and Reisberg, 1992), based on the level of functioning and autonomy. Most health professionals focus on three phases: *mild dementia*, the early stage, during which individuals are still able to live independently and maintain a social life, sometimes using compensation strategies (e.g. post-it, phone notes). However, memory may start to decline in this phase (difficulty remembering words and names, more frequent misplacement of objects) and complex activities may reveal difficulties with planning, organizing and decision-making. This stage may also feature easy confusion, poor judgement capacity, and instable mood. In the middle stage of *moderate dementia* conditions worsen, with more severe memory loss (e.g. personal address, personal history), more severe confusion and wandering (loss of geographical references), difficulty to communicate and follow a conversation, important mood changes (e.g. agitation, aggressiveness, repetition of actions or words), depression and sleep disorders. This longest stage

may require assistance with activities of daily living (shopping, housekeeping, cooking, personal hygiene, and dressing). Movement and coordination disorders increase the risk of falls. The late and more advanced stage of *severe dementia* involves extensive memory loss (family member names, meal beforehand, time period implying sometimes reversion back to childhood), and loss of autonomy (restricted mobility and communication, difficulties with basic body functions e.g. swallowing and bowel/bladder control). This stage requires continuous care and usually ends with the patient permanently confined to bed.⁴ These three stages may not always be easily distinct, since the clinical manifestations of dementia evolve continuously over time, moreover the symptoms differ according to both the type of dementia and the individual patient. Mild dementia is estimated to last three years on average, moderate dementia lasts two to ten years and severe dementia can last up to five years.

Two kinds of risk factors have been highlighted for dementia (Livingston et al., 2020): "non-modifiable" ones, such as aging, family history, genetics, and "modifiable risk factors", including diabetes, hypertension, hypercholesterolemia, obesity, physical inactivity, hearing loss, social isolation, brain injury, lower education level or low cognitive stimulation through life, as well as alcohol consumption.

Due to the multiple origins of the syndrome, research efforts have focused on treatment for dementia-causing diseases. Available pharmacological treatments usually slow the progression of symptoms (e.g. Acetylcholinesterase inhibitors, used in certain subtypes of dementia such as dementia due to AD, Lewy body dementia including dementia due to Parkinson's disease; Colovic et al., 2013). Non-pharmacological treatments (i.e., cognitive behavioural therapy, memory training, animal assisted therapy) can also be used to slow the progression of symptoms.

However, in practice, it is difficult to effectively single out individual drivers. In fact, social features, living conditions, education, treatments or modulation of risk or protective factors all appear to influence this health condition. Our approach could contribute to disentangle the role of these elements.

3. Data and methodology

In this section, we first briefly present the different data sources used to estimate and calibrate the parameters of the model and the different scenarios simulated. Second, we present the equations of the empirical model used in the simulations. Third, we present the algorithm used to identify individuals with dementia in each period. Finally, we describe how we computed health-related public expenditure.

3.1. Data

The core of this paper uses data from the Survey of Health, Ageing and Retirement in Europe (SHARE), Release 7.0.0 (Börsch-Supan, 2018), waves 5 and 6 collected in Luxembourg in 2013 and 2015. SHARE is a multidisciplinary cross-national panel survey studying the effects of health,

⁴ See https://www.dementiacarecentral.com/aboutdementia/facts/stages.

social, economic, and environmental policies over the life-course of European citizens aged 50 years and older (Börsch-Supan et al., 2013). SHARE data is particularly well suited for health-related questions (O'Donnell, 2009). In Luxembourg, SHARE is representative of the resident population by gender and by age (Malter and Börsch-Supan, 2015). The sample includes 1563 respondents, of which 54.35% are women. Individual sample weights are applied to represent the whole resident population.

We also use data from the second SHARE Corona Survey conducted between June and August 2021. This survey specifically targets the living situation of Europeans who were 50 years and older during the pandemic (Börsch-Supan, 2022). Information related to SARS-CoV-2 infections and related hospitalizations were drawn from official data released by the Ministry of Health.⁵

To calibrate health-related activities and associated expenditure by gender, age, and disease, including the number of medical visits to general practitioners or specialists as well as the number of nights spent in hospital, we use data from Luxembourg's Ministry of Social Security (IGSS, 2020). Finally, the long-term simulations use demographic projections from EUROPOP2019 (Eurostat, 2020) and associated macroeconomic projections from the Central Bank of Luxembourg (Garcia Sanchez et al., 2021).

3.2. The empirical model

Based on a standard theoretical framework (Deaton, 1991), Giordana and Pi Alperin (2022) developed a dynamic model that allows individual economic decisions and health-related behaviour to affect long-term public expenditure on healthcare and on long-term care. This model, adapted to the specificities of the healthcare system in Luxembourg, links health-related public expenditure to individuals' health status. In particular, the model simulates the evolution over time of different health conditions such as diseases (e.g., hypertension, diabetes, Parkinson's, Alzheimer's, cancer, lung disease), limitations in daily activities (e.g., difficulties dressing, eating, taking medication, walking 100 meters), and symptoms (e.g., appetite loss, trouble sleeping, energy loss). These variables in turn, depend on individual health-related behaviour (smoking habit, alcohol drinking, physical exercise, and obesity) as well as individual demographic (age, gender), socio-economic characteristics (educational attainment, income, workforce participation and years of contribution to the pension system) and childhood circumstances (country of birth, parents' longevity, and financial situation during childhood). Model equations were estimated by combining micro data on individuals from SHARE with aggregate data from the Luxembourg Social Security system. Dynamic simulations were designed to match long-term demographic projections published by the European Commission and corresponding macroeconomic projections published by the Central Bank of Luxembourg.

Following Giordana and Pi Alperin (2022), in Equation (1), binary variable $I_{a,g}^i$ indicates whether health condition *i* affects an individual of age *a* and gender *g*. The probability that $I_{a,g}^i = 1$ depends on the individuals' health-related behaviour (vector $hb_{a,g}$), risk of comorbidities (vector O^i), demographic and socio-economic characteristics and childhood circumstances (vector X^i), and

⁵ Available at https://data.public.lu/fr/datasets/donnees-covid19/

health status (variable Z^i). In total, the empirical model consists of sixty-one equations, one for each disease, limitation in daily activities, and symptom considered in the model. Each equation contains the same set of vectors with the same variables with a few exceptions. For instance, vector O^i varies across equations and incorporates deviance residuals estimated from probit regressions of Equation (1) for each equation in the system. Thus,

$$Pr(I_{a,g}^{i} = 1 \mid X_{a,g}, Z_{a,g}, hb_{a,g}, O_{a,g}^{i}) =$$

$$= F_{i}(-u_{a,g}^{i} < X_{a,g}\beta_{X}^{i} + Z_{a,g}\beta_{Z}^{i} + O_{a,g}^{i}\beta_{O}^{i} + hb_{a,g}\gamma^{i} - \zeta^{i}). \quad \forall i \in \Phi$$
(1)

We assume that $u_{a,g}^i$ is a normally distributed random variable representing the source of risk with cumulative distribution function F_i and ζ^i a structural parameter (for more details see Giordana and Pi Alperin, 2022).

As an example, Appendix A reports the average marginal effects on the probability of suffering AD or a stroke, two core equations that matter for our simulation exercises. The nature of the data used in estimation means that results presented in the Appendix do not validate or invalidate any causal relationship, but only illustrate correlations existing in the data.

3.3. Identifying individuals with dementia

SHARE does not directly identify individuals suffering from dementia but only those with AD, so we extended the model by Giordana and Pi Alperin (2022) to include an algorithm identifying individuals affected by different types of dementia (degenerative, non-degenerative, and mixed). In particular, our dementia algorithm uses a two-step procedure. First, based on individuals' self-reported health records, the algorithm identifies individuals with different types of dementia. Among these, 76% suffer from degenerative dementia (70% of individuals suffer from AD and 6% are randomly selected among those who declared they suffer from Parkinson's disease for at least ten years) ⁶, 10% suffer from non-degenerative dementia (individuals who had a stroke or other cardiovascular disease), and 14% suffer from mixed dementia, a condition resulting from the combination of different types of dementia. In all cases, the algorithm randomly selects individuals conditional on their health status, limitations in daily activities, cognitive results as well as their risk and protective factors.

The algorithm ignores several diseases because SHARE did not collect the necessary information: dementia with Lewy bodies, dementia due to Huntington's disease, HIV, Korsakoff syndrome, multiple sclerosis, Creutzfeldt-Jakob disease, and motor neurone diseases. Drug-induced dementia is not considered, as it is a reversible condition.

Second, based on limitations in daily activities (e.g., moving around the house) and cognitive results, our algorithm classifies each individual with dementia into one of the three severity stages: mild, moderate or severe dementia (see Section 2 and Appendix B). These individuals remain a maximum of three years in the mild dementia stage and a maximum of two years in the moderate dementia stage before moving to the severe dementia stage.

⁶ These shares match those who declared having these diseases in the SHARE survey in 2015.

We implemented this algorithm in each simulated period to project the evolution of dementia prevalence and the annual health-related public expenditure for all patients affected by this syndrome.

3.4 Computing health-related public expenditure for patients with dementia

The literature focuses on several categories of health-related costs associated with dementia: direct medical costs (e.g., drugs, technical acts, visits to doctors); direct social care costs (professional home care as well as residential and nursing home care); costs of informal (unpaid) care; the opportunity cost of informal caregivers; and productivity losses associated with premature death or absence from work due to early dementia.

This paper focuses on health-related public expenditure paid by the Luxembourg Social Security System. In particular, direct medical costs paid by the *Health and maternity insurance* and the direct social care costs paid by the *Long-term care insurance* (henceforth, "public expenditure on healthcare" and "public expenditure on long-term care ", respectively).

In practice, to compute public expenditure on healthcare, we assign each individual identified with dementia to a standard treatment that includes, depending on the stage of the syndrome, drugs, visits to general and specialist practitioners, and typical technical acts (medical imaging, electrocardiogram, Doppler echocardiography, and psychomotor rehabilitation). Public expenditure on healthcare also includes medical care, care provided by health professionals, treatments in hospital and out-of-hospital settings, laboratory analyses, medical imaging, physiotherapy, drugs, and rehabilitation targeting other health conditions affecting each dementia patient.

Public expenditure on long-term care includes costs of aid provided by a caregiver to perform essential acts of daily life (personal hygiene, elimination, nutrition, clothing, and mobility). This was calculated using the separate algorithm in Giordana and Pi Alperin (2022), which mimics procedures used by the Luxembourg Social Security System. In addition to aid provided by caregivers at home for individuals with mild or moderate dementia, the algorithm assumes that individuals with severe dementia receive aid in nursing homes or residential homes. The algorithm was calibrated to find that 40% of individuals with dementia were in stage three in 2015, which is in line with official statistics from the Social Security Annual Report (IGSS, 2020).⁷

Figure 1 summarizes the methodology implemented, the different components of the model and the databases used to simulate, up to 2070, the prevalence of dementia and the total health-related public expenditure of individuals affected by this syndrome.

⁷ Costs related to public expenditure on healthcare and long-term care were computed using the official rates in 2021.

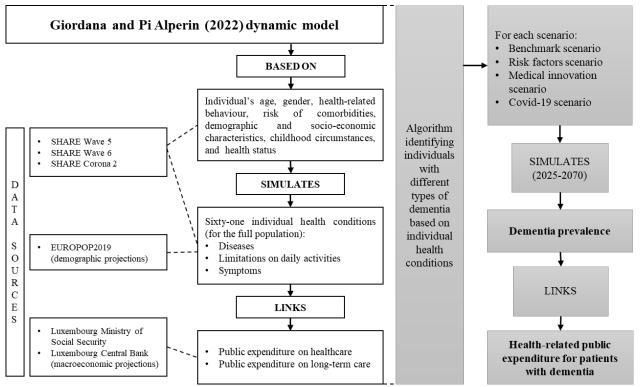


Fig. 1. Data and Methodology.

4. Scenarios and simulation results

From 2025 to 2070, we simulate the evolution of dementia prevalence among individuals aged 50 and more in Luxembourg and public expenditure on healthcare and long-term care for patients with dementia in a baseline scenario that focuses on population ageing, and four alternative scenarios.⁸ The first of these is based on two main risk factors and comorbidities such as hypertension and stroke. A second alternative scenario simulates a medical innovation that delays the appearance of dementia symptoms. The last two scenarios focus on long-term consequences of the COVID-19 pandemic. These scenarios represent examples of the different factors that could have an impact in one of the two components of the dementia prevalence: the incidence and the average duration of the syndrome.

Following Giordana and Pi Alperin (2022), the benchmark scenario assumes that in every simulated period the prevalence of all the sixty-one simulated health conditions remains constant among those younger than 80, as well as among those who are older. This means that the prevalence of the different health conditions remain at the levels that the SHARE survey observed for these two subpopulations in 2015. The alternative scenarios maintain these assumptions from the benchmark, except the prevalence of AD that is allowed to evolve in line with an estimated version of Equation (1) (see Section 3.2 and Appendix A).

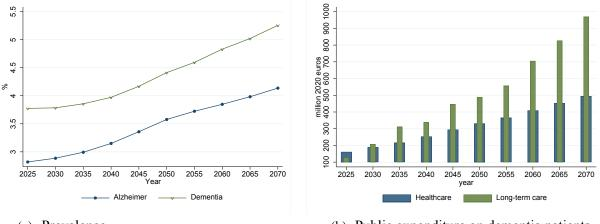
⁸ Henceforth, unless explicitly indicated, the dementia prevalence is measured relative to the population aged 50 years and more.

In addition, each scenario assumes that the unit cost of healthcare and long-term care provision increases at the same rate as *per capita* real Gross Domestic Product (GDP). Finally, population growth and age structure match the baseline scenario of the EUROPOP2019 projections (Eurostat, 2020). These assumptions allow us to isolate the effect of demographic ageing on health-related public expenditure, while controlling for the evolution of individual health status and costs of producing health services.

4.1. Benchmark scenario

The benchmark assumes that the prevalence of dementia remains constant at 1.7% for individuals below 80 years old and 11.6% for those above this age. However, among those aged 50 and more, the prevalence of dementia grows from 3.8% in 2025 to 5.3% in 2070, while the prevalence of AD grows from 2.8% to 4.1% (Figure 2a). This only reflects the effect of population aging, as the demographic projection anticipates an increase in the share of the population above 80 years old (Eurostat, 2020).

Public expenditure on healthcare for individuals affected by dementia reaches 494 million euros by 2070 (0.5% of projected GDP) that is three times its value in 2025 and twice the GDP share in 2021. Public expenditure on long-term care for these patients reaches 969 million euros by 2070 (0.9% of projected GDP)⁹, which is almost eight times its value in 2025 and nearly three times the GDP share in 2021 (Figure 2b). Considering all health conditions, Giordana and Pi Alperin (2022) projected that between 2020 and 2070 public expenditure would increase by 1.2% of GDP for health care and by 1.8% for long-term care (3% overall), reaching 9.5% of GDP in 2070.¹⁰



(a) Prevalence

(b) Public expenditure on dementia patients

Fig. 2. Benchmark scenario: (a) Prevalence of Alzheimer's disease (AD) and dementia, (b) Public expenditure on healthcare and on long-term care for individuals affected by dementia.

Note: The benchmark scenario features the constant prevalence assumption for all the different health conditions simulated. Population growth and ageing explain the growth in prevalence of dementia and in related public expenditure.

⁹ To calculate the shares, we used Garcia Sanchez et al.'s (2021) GDP projections.

¹⁰ Using a different methodology, the AWG (2021) benchmark scenario projects a similar increase in public expenditure by 1.3% of GDP for healthcare and by 1.7% for long-term care (i.e. 3 percentage points of GDP).

Our projections of dementia prevalence in 2025 among the population aged 50 and more are aligned with those of Alzheimer Europe (2019). Luxembourg is among the least affected countries in Europe, along with Ireland (3.8%) and well below France (5.1%), Germany (4.9%) and Belgium (4.6%). In 2050, however, our projections of dementia prevalence are 1.2 percentage points below Alzheimer Europe's (2019), which projected Luxembourg at 5.6%. This difference reflects our use of more recent population projections.

4.2. Risk factors scenario: the role of comorbidities

The *risk factors scenario* evaluates the long-term effect of reducing the incidence of a modifiable risk factor such as hypertension and a comorbidity such as stroke.

Motivation

An increasing consensus recognizes the potential to reduce late-life dementia prevalence by addressing well-known risk factors in early life (Kivipelto et al., 2006; Exalto et al., 2014). Hypertension among the elderly is associated with higher occurrence of several forms of dementia (Kannel, 1999). Research conducted since 1960 identified hypertension as one of the major causes of vascular cognitive impairment and dementia (Waldstein, 1991; Gorelick et al., 2011; Elias et al., 2012). There is also increasing evidence that hypertension plays a role in the pathogenesis of AD (in't Veld et al., 2001; Faraco and Iadecola, 2013; Iadecola, 2013).

Cognitive decline can also be due to previous stroke(s) (Pendlebury and Rothwell, 2009). Several studies highlighted the causal role of symptomatic stroke on all-cause dementia. For instance, Savva and Stephan (2010) reported that stroke approximately doubles the risk of dementia in older adults.

Implementation

We simulate the outcomes of two different public health policies with both direct and indirect effects on dementia prevalence. The first policy eliminates the risk of stroke for all individuals over 80 years old, the age when dementia prevalence increases considerably. This policy outcome had a direct effect on the number of non-degenerative dementia cases and an indirect effect on the number of degenerative dementia cases (via its impact on the AD condition risk). The second policy eliminates the risk of hypertension for all individuals over 80 years old. This policy outcome has a direct effect on the number of degenerative dementia cases by affecting AD risk and an indirect effect on the number of non-degenerative dementia cases as hypertension is a risk factor for strokes.¹¹ Overall, the combined effect is non-linear and therefore, we focus on the total impact.

Results

Not surprisingly, the prevalence of dementia declines over the simulated period (Figure 3). However, until 2060 at least, eliminating hypertension risk is less effective at reducing the

¹¹ To simulate these policy outcomes, we shift $u_{a,g}^i$ to the left for $a \ge 80$ in Equation (1).

prevalence of dementia than eliminating stroke risk. While the direct and indirect effects of the former lower the prevalence between 0% in 2025 and 10% in 2070, when eliminating both risks prevalence decreases between 6% in 2025 and 17% in 2070.

Public expenditure on healthcare for dementia patients would decline about 5% until 2035. After that date, it would decline more than 15%, representing a saving of 0.08% of GDP in 2070.

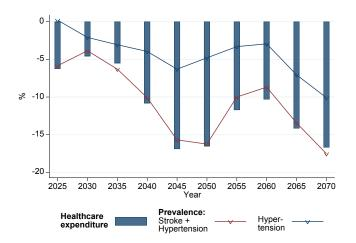


Fig. 3. Risk factors scenario: prevalence and public expenditure on healthcare, percentage changes relative to the benchmark.

Note: Compared with the benchmark, the risk factor scenario allows the prevalence of AD to evolve in line with an estimated version of Equation (1) and a lower risk of being affected by comorbidities for all individuals over 80 years old. Blue bars represent the reduction in annual public expenditure for healthcare of individuals affected by dementia. The lines represent the reduction in dementia prevalence.

4.3. Medical innovation scenario: slowing dementia progression

The *medical innovation scenario* evaluates the long-term effect of an increase in the average duration of mild dementia resulting from an innovative treatment for AD. We assume that the treatment is widely adopted and fully reimbursed by public health insurance.

Motivation

So far, there is no cure for AD. However, in 2019, the U.S. Food and Drug Administration (FDA) granted accelerated approval for Aduhelm, a treatment that reportedly partially and temporarily alleviates some AD symptoms if administered sufficiently early.¹² Aduhelm is an antibody directed against the peptide amyloid beta, which is the main component of plaques found in the brain of individuals with AD. Despite controversy over the balance between benefits and safety, as well as the high cost for a year's treatment (56.000 US dollars or 56.000 euros), this medication represents a promising treatment for AD.¹³ Similar medications could be developed in the near future.

¹² On December 16, 2021, the European Medicines Agency refused marketing authorization for Aduhelm over efficacy and safety concerns (Mahase, 2021).

¹³ https://www.fda.gov/drugs/postmarket-drug-safety-information-patients-and-providers/aducanumab-marketedaduhelm-information

Implementation

We introduce a new drug treatment by increasing the duration of the first stage of the disease. We assume the treatment is administered to all individuals the algorithm identifies as having mild stage AD. The treatment does not modify the prevalence of the disease but eliminates some symptoms and increases the duration of its first stage from two to five years, as well as increasing cost of treatment in this stage. Consequently, this scenario increases life expectancy and changes the distribution of patients across stages of the disease.

Results

Individuals in stage 1 of dementia would more than double with respect to the benchmark (with peaks close to 200% in 2025 and 2070), while the number of individuals in stages 2 and 3 would be halved (lines in Figure 4). If public health insurance covers the cost of treatment, public expenditure on healthcare for individuals with dementia would nearly triple between 2040 and 2070 (bars in Figure 4) reaching 1.3% of 2070 GDP.

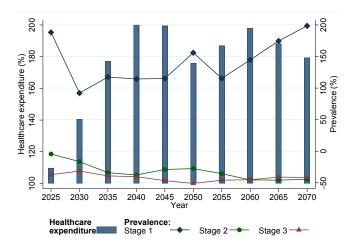


Fig. 4. Medical innovation scenario: prevalence and public expenditure on healthcare, percentage changes relative to the benchmark.

Note: Compared with the benchmark, the medical innovation scenario allows the prevalence of AD to evolve in line with an estimated version of Equation (1), a longer duration of the first stage (mild dementia) of the syndrome (right axis) and fewer symptoms. Blue bars represent the increase in annual public expenditure on healthcare for individuals affected by dementia (left axis) and lines represent the change in prevalence by dementia stage (right axis).

4.4. COVID-19 scenarios: long-term consequences of infection

The COVID-19 scenarios assume a SARS-CoV-2 infection is a risk factor for developing dementia.

Motivation

An increasing number of studies have uncovered long-term consequences on individuals' health from a SARS-CoV-2 infection. In particular, Sharma (2021) suggested the pandemic may increase dementia prevalence in coming decades.

Studies have distinguished different potential links between previous SARS-CoV-2 infection and risk of developing dementia. First, Azarpazhooh et al. (2020) studied a link between dementia and SARS-CoV-2 infection based on neurological symptoms observed after infection. Ellul et al. (2020) found that between 2% and 5% of patients hospitalized with COVID-19 disease had a stroke. The resulting neurological damage could increase the risk of neurological disease, including additional stroke episodes and cognitive impairment (Heneka et al., 2020; Miners et al., 2020; Sharma, 2021).

A second link establishes dementia as a strong predictor for COVID-19 mortality (Atkins et al., 2020; Azarpazhooh et al. 2020; Bianchetti et al., 2020; Hwang et al., 2020; Mok et al., 2020). On the one hand, patients with dementia are more vulnerable to COVID-19 because they are unable to appropriately self-quarantine and maintain social distancing, in particular when living in long-term care facilities (Zimmerman et al., 2020). On the other hand, dementia and COVID-19 share several comorbidities and risk factors such as age, gender, hypertension, diabetes, and obesity, making these individuals more susceptible to develop severe COVID-19 symptoms (Miners et al. 2020).

Finally, a more recent study by the Feinstein Institute for Medical Research, based on 1.800 older adults hospitalized with COVID-19, found that patients who were taking psychotropic medication (for conditions like bipolar disorder, anxiety or depression) were almost three times more likely to develop dementia.

Implementation

There are three steps in this scenario based on the first link between dementia and SARS-CoV-2 infection. First, we estimate the number and profile of Luxembourg residents aged 50 and over who recovered from SARS-CoV-2 infection. We use official data on infections and related hospitalizations, covering 79,720 individuals of all ages who were infected between the start of the pandemic and October 14, 2021.

Second, we implement two separate scenarios. In the "mild link" scenario, 15% of those who recovered from infection suffer lasting neurological sequels. In the "moderate link" scenario, this share is 30%. We randomly selected individuals with neurological sequels among infected individuals from the first step who had risk factors such as hypertension, diabetes, cholesterol, and obesity. As the simulation progresses through time, we add younger individuals (as they reached 50) until we include all 79,720 individuals who recovered from infection.

Third, we assume that 30% of those with lasting neurological sequels would develop dementia at the age of 75 (Shively et al., 2012; de Erausquin et al., 2021; Douaud et al., 2022; Taquet et al., 2022).

Results

By 2050, the prevalence of dementia could be 12% higher than in the benchmark in the "mild link" scenario and 24% higher in the "moderate link" scenario (Figure 5). Public expenditure on healthcare for patients with dementia could be 6% higher than in the benchmark in the "mild link" scenario and almost 12% higher in the "moderate link" scenario. Between 2020 and 2070, SARS-

CoV-2 infection could raise public expenditure on healthcare for dementia by 0.03 percentage points of GDP relative to the benchmark.

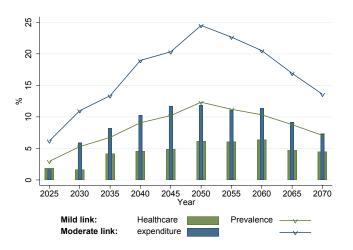


Fig. 5. COVID-19 scenarios: prevalence and public expenditure on healthcare, percentage changes relative to the benchmark.

Note: Compared to the benchmark, the COVID-19 scenarios allows the prevalence of AD to evolve in line with an estimated version of Equation (1) and a higher dementia risk following SARS-CoV-2 infection. The bars represent the increase in annual public expenditure on healthcare for individuals affected by dementia and the lines the increase in dementia prevalence.

4.5. Long-term care: beneficiaries and public expenditure in each scenario

Beneficiaries of long-term care may suffer from several concomitant conditions. However, those suffering from dementia will see their needs increase with the stage of the syndrome. Our simulations show that the changes in public expenditure on long-term care are much stronger than for healthcare.

Under the risk factor scenario, the number of long-term care beneficiaries suffering from dementia in 2070 could be almost 70% lower than in the benchmark. As a result, total public expenditure on long-term care for individuals with dementia could decrease by almost 80% (Table 1).

In the medical innovation scenario, the number of long-term care beneficiaries suffering from dementia would increase to a peak in 2060 about 218% above the benchmark (Table 1). Public expenditure on long-term care for patients with dementia would be 198% above the benchmark in the same year. In this scenario, dementia incidence is unchanged but the average duration of the mild stage is extended. However, the combination of longer life expectancy with dementia, demographic ageing and long-term care for other reasons than dementia raises the number of beneficiaries and the associated public expenditure on long-term care.

In the COVID-19 scenarios, the number of long-term care beneficiaries affected by dementia in 2070 would be 116% higher than in the benchmark under the "mild link" scenario and 122% higher in the "moderate link" scenario (Table 1). Public expenditure on long-term care for individuals suffering from dementia in 2070 would increase by 111% in the "mild link" scenario and by 116% in the "moderate link" scenario. The difference peaks in 2060, when the youngest individuals who

were infected with SARS-CoV-2 during the first twenty months of the pandemic reach the age to potentially develop dementia.

Table 1: Long-term care for demen	ia - Percentage ch	hange in number of	f beneficiaries and in	associated
public expenditure				

Percentage	Simulation periods									
changes	2025	2030	2035	2040	2045	2050	2055	2060	2065	2070
				Ris	k factors	s scenari	0			
Beneficiaries	-20.6	-16.6	-18.8	-35.9	-61.4	-66.4	- 71.01	-58.7	-62.9	-67.4
Expenditure	-19.3	-27.1	-23.9	-40.1	-57.7	-67.6	-74.4	-69.6	-71.1	-78.7
	Medical innovation scenario									
Beneficiaries	22.3	64.1	86.9	108.2	87.9	72.8	177.2	217.9	155.1	115.3
Expenditure	20.9	62.1	66.8	84.4	67.9	52.7	146.1	197.9	145.1	108.7
	COVID-19 mild link scenario									
Beneficiaries	28.1	65.7	88.0	114.0	92.9	77.3	176.8	234.00	163.5	116.5
Expenditure	27.2	63.0	67.8	94.4	70.4	55.4	146.8	210.9	149.9	111.1
	COVID-19 moderate link scenario									
Beneficiaries	27.2	68.2	93.4	121.1	101.9	85.7	194.4	237.5	163.8	122.5
Expenditure	22.4	69.3	73.4	98.0	80.1	66.1	162.2	222.3	149.8	116.2

Note: The benchmark scenario features the constant prevalence assumption. The alternative scenarios allow the prevalence of AD to evolve in line with an estimated version of Equation (1). The risk factors scenario features a lower risk of being affected by comorbidities. The medical innovation scenario features a longer duration of mild dementia stage. The COVID-19 scenarios feature a higher risk of developing dementia following SARS-CoV-2 infection.

5. Discussion

Population aging makes dementia one of the most important global public health and societal challenges for present and future generations. Finding solutions that limit the burden of the syndrome on health and social security systems has become a priority. Our results can contribute to identify efficient preventive strategies to reduce the incidence of dementia. In particular, by quantifying potential benefits our simulation results provide a cost maximum for public health policies to help ensure their efficiency.

The *risk factor scenario* highlighted that reducing the incidence of two well-known risk factors for dementia, such as hypertension and stroke, can lead to a substantial reduction of public expenditure on both healthcare and long-term care. From a public health policy perspective, campaigns to raise awareness, reduce smoking and improve diet can reduce the probability of stroke or hypertension, which could be an efficient way to decrease the impact of dementia on public finances. In particular, our simulations indicate that the present value of potential benefits could be as high as

6.67 billion euros in 2022 (11.5% of projected 2022 GDP), from which 778.7 million euros (1.3% of projected 2022 GDP) correspond to the reduction in public expenditure for healthcare.¹⁴

The *medical innovation scenario* exhibited mixed results. From a patient perspective, a new medication increasing the average duration of mild stage dementia would allow patients to live independently for a longer period, postponing the later stages when assistance becomes inevitable. However, from a public finance perspective, such a treatment would considerably increase public expenditure on individuals with dementia. On the one hand, public expenditure on healthcare for patients in the first stage of dementia would increase relative to the benchmark, but public expenditure on long-term care would decline, as the number of beneficiaries affected by the more costly stage three dementia would be lower than in the benchmark. On the other hand, the aging process and longer life expectancy of patients with dementia would make long-term care necessary for other reasons frequently associated with age, limiting the gains from such an innovation. Our simulations pointed out a substantial increase of public expenditure on healthcare and on long-term care. Assuming a 2.5% discount rate, the present value of the increase in public expenditure is 23.9 billion euros (41.4% of projected 2022 GDP). Overall, the decision to extend public health insurance to cover this kind of treatment would require a more detailed cost-benefit analysis that accounts, in particular, for the social welfare gains of a longer mild dementia stage.

The *COVID-19 scenarios* warned that the pandemic could have long-term consequences. The number of individuals who have recovered from SARS-CoV-2 infection continues to increase with time. Evidence suggests COVID-19 might have consequences for the dementia prevalence in the future. Our simulation results report significant effects on the number of dementia patients and associated public expenditure, even though we only considered those infected during the first twenty months of the pandemic when collective immunity was probably the lowest. The simulations indicate that the present value of the additional public expenditure on healthcare could vary between 0.6% and 1.1% of projected 2022 GDP. In addition, the present value of additional public expenditure on long-term care could vary between 20% and 137% of projected 2022 GDP. From a public health policy perspective, limiting contaminations and continuing vaccination campaigns would not only reduce COVID-19 hospitalizations and severe cases, but may also reduce the number of future dementia patients.

Since our simulations covered a very long horizon, the traditional caveats apply. We assumed constant preferences and moderate productivity growth to focus on population ageing and its likely impact on average health status. However, supply and demand for healthcare and long-term care services could change substantially over the next fifty years. For instance, medical innovations could provide cheaper and more effective substitutes for current treatments, as well as new (potentially) expensive treatments for dementia and other diseases included in the model. Income growth and changes in the income distribution could affect the demand for healthcare. New diseases (e.g., COVID-19) may alter health status trajectories over individual lifetimes and, of course, demographic projections are also subject to uncertainty.

¹⁴ To calculate the present value, we assumed: public expenditure on healthcare and long-term care for dementia evolves linearly between the simulated periods (e.g. 2026-2029, 2031-2034); a 2.5% discount rate; and a 2% annual real growth rate for Luxembourg GDP between 2021 and 2022 (BCL, 2022).

6. Conclusion

In this paper, we use a micro-simulation tool to study the prevalence of dementia in Luxembourg between 2025 and 2070 and the evolution of public expenditure on healthcare and on long-term care for individuals affected by dementia. We propose four different scenarios reflecting alternative assumptions on the risk factors, medical treatment and other diseases at the origin of dementia. The paper quantifies the impact on public expenditure from the resulting changes in dementia prevalence.

The first scenario assumes that stroke and hypertension risks are eliminated for all individuals over 80, leading to a decline in the prevalence of dementia relative to the benchmark. Public expenditure on healthcare and on long-term care would diminish accordingly. In the second scenario, a treatment reducing the symptoms of AD, the principal cause of dementia, would alter the distribution of patients across stages of the syndrome, helping them to live longer. If public health insurance covers this treatment, public expenditure on long-term care would increase substantially as well as expenditure on healthcare. Finally, the last two scenarios assume that the COVID-19 pandemic will raise dementia prevalence in the long term. Based on infections in Luxembourg in the first twenty months of the pandemic, the associated public expenditure on healthcare and long-term care could double or even triple relative to the benchmark scenario.

Although the different scenarios do not consider all the risk and protective factors, the analysis can be easily adapted to other scenarios using the model calibrated to Luxembourg. From a public health policy perspective, our results could contribute to design preventive strategies to reduce the incidence of dementia. From an economic perspective, our results could contribute to identifying the priorities to limit the impact of an ageing population on public finances.

References

Alzheimer's Disease International (2015). World Alzheimer Report 2015. The Global Impact of Dementia: An Analysis of Prevalence, Incidence, Costs and Trends.

Alzheimer Europe (2019). Dementia in Europe Yearbook 2019: Estimating the prevalence of dementia in Europe.

Atance Martinez, J.C., Yusta Izquierdo, A. and Grupeli Gardel, B.E. (2004). Costs study in Alzheimer's disease. *Revista Clinica Española*, Vol. 204(2), pp. 64-69.

Atkins, J.L., Masoli, J.A.H., Delgado, J., Pilling, L.C., Kuo, C.L., Kuchel, G.A. and Melzer, D. (2020). Preexisting Comorbidities Predicting COVID-19 and Mortality in the UK Biobank Community Cohort. *The Journals of Gerontology: Series A*, Vol. 75(11), pp. 2224–30. https://doi.org/10.1093/gerona/glaa183

Azarpazhooh, M.R., Amiri, A., Morovatdar, N., Steinwender, S., Rezaei Ardani, A., Yassi, N., Biller, J., Stranges, S., Tokazebani Belasi, M., Neya, S.K., Khorram, B., Sheikh Andalibi, M.S.,

Arsang-Jang, S., Mokhber, N. and Di Napoli, M. (2020). Correlations between COVID-19 and burden of dementia: An ecological study and review of literature. *Journal of the Neurological Sciences*, 416:117013. DOI:10.1016/j.jns.2020.117013

BCL (2022). Les projections macroéconomiques de juin 2022, Bulletin # 2022-3. Banque centrale du Luxembourg.

Bianchetti A, Rozzini, R., Guerini, F., Boffelli, S., Ranieri, P., Minelli, G., Bianchetti, L. and Trabucchi, M. (2020). Clinical presentation of COVID19 in dementia patients. *The Journal of Nutrition, Health & Aging*, Vol. 24(6), pp. 560–2

Börsch-Supan, A., Brandt, M., Hunkler, C., Kneip, T., Korbmacher, J., Malter, F., Schaan, B., Stuck, S. and Zuber, S. (2013), Data Resource Profile: The Survey of Health. Ageing and Retirement in Europe (SHARE), *International Journal of Epidemiology*, Vol. 42, pp. 992–1001.

Börsch-Supan, A. (2018), *Survey of Health. Ageing and Retirement in Europe (SHARE) Wave 6. Release version: 6.1.1. SHARE-ERIC.* Data set. DOI:10.6103/SHARE.w6.611.

Börsch-Supan, A. (2022). Survey of Health, Ageing and Retirement in Europe (SHARE) Wave 9. COVID-19 Survey 2. Release version: 8.0.0. SHARE-ERIC. Data set. DOI: 10.6103/SHARE.w9ca.800

Braun, A., Kurzmann, P., Höfler, M., Haber, G. and Auer, S. (2020). Cost of care for persons with dementia: using a discrete-time Markov chain approach with administrative and clinical data from the dementia service Centres in Austria. *Health Economics Review*, Vol. 10(29). DOI:10.1186/s13561-020-00285-w

Chen, J.H., Lin, K.P. and Chen, Y.C. (2009). Risk factors for dementia. *Journal of the Formosan Medical Association*, Vol. 108(10), pp. 754–764. DOI:10.1016/S0929-6646(09)60402-2

Colovic, M. B., Krstic, D.Z., Lazarevic-Pasti, T.D., Bondzic, A.M. and Vasic, V.M. (2013). Acetylcholinesterase Inhibitors: Pharmacology and Toxicology. *Current Neuropharmacology*, Vol. 11(3), pp. 315-335(21).

Connolly, S., Gillespie, P., O'Shea, E., Cahill, S. and Pierce, M. (2014). Estimating the economic and social costs of dementia in Ireland. *Dementia*, Vol. 13(1), pp. 5-22 (Epub 22 March 2012). DOI: 10.1177/1471301212442453

de Erausquin, G.A., Snyder, H., Carrillo, M., Hosseini, A.A., Brugha, T.S., Seshadri, S. and CNS SARS-CoV-2 Consortium. (2021). The chronic neuropsychiatric sequelae of COVID-19: The need for a prospective study of viral impact on brain functioning. Alzheimer's & Dementia, Vol. 7(6), pp. 1056-1065. doi: 10.1002/alz.12255

Deaton, A. (1991). Saving and Liquidity Constraints. Econometrica, Vol. 59(5), pp. 1221-1248.

Douaud, G., Lee, S., Alfaro-Almagro, F., Arthofer, C., Wang, C., McCarthy, P., Lange, F., Andersson, J.L.R., Griffanti, L., Duff, E., Jbabdi, S., Taschler, B., Keating, P., Winkler, A.M., Collins, R., Matthews, P.M., Allen, N., Miller, K.L., Nichols, T.E. and Smith, S.M. (2022). SARS-CoV-2 is associated with changes in brain structure in UK Biobank. Nature, Vol. 604, pp. 697–707. https://doi.org/10.1038/s41586-022-04569-5

Elias, M.F., Goodell, A.L. and Dore, G.A. (2012). Hypertension and cognitive functioning: a perspective in historical context. *Hypertension*, Vol. 60, pp. 260–268.

Ellul, M.A., Benjamin, L., Singh, B., Lant, S., Michael, B.D., Easton, A., Kneen, R., Defres, S., Sejvar, J. and Solomon, T. (2020). Neurological associations of COVID-19. *Lancet Neurology*, pp. 767–83 https://doi.org/10.1016/ S1474-4422(20)30221-0

Eurostat, (2020). EUROPOP2019 methodology. Technical Note, ESTAT/F-2/GL.

Exalto, L.G., Quesenberry, C.P., Barnes, D., Kivipelto, M., Biessels, G.J. and Whitmer, R.A. (2014). Midlife risk score for the prediction of dementia four decades later. *Alzheimer's & Dementia*, Vol. 10(5), pp. 562-570. DOI:10.1016/j.jalz.2013.05.1772

Faraco, G. and Iadecola, C. (2013). Hypertension: a harbinger of stroke and dementia. *Hypertension*, Vol. 62, pp. 810–817.

Francois, C., Sintonen, H., Sulkava, R. and Rive, B. (2004). Cost effectiveness of memantine in moderately severe to severe Alzheimer's disease: A Markov model in Finland. *Clinical Drug Investigation*, Vol. 24(7), pp. 373-384.

Fratiglioni, L., Launer, L.J., Andersen, K., Breteler, M.M., Copeland, J.R., Dartigues, J.F., Lobo, A., Martinez-Lage, J., Soininen, H. and Hofman, A. (2000). Incidence of dementia and major subtypes in Europe: a collaborative study of population-based cohorts. Neurologic Diseases in the Elderly Research Group. *Neurology*, Vol. 54 (11 Suppl. 5), pp. S10-5.

Ganguli, M., Dodge, H.H., Shen, C., Pandav, R.S. and DeKosky, S.T. (2005). Alzheimer disease and mortality: A 15-year Epidemiological study. *Archives of neurology*, Vol. 62, pp. 779-784. DOI:10.1001/archneur.62.5.779

Garcia Sanchez, P., Marchiori, L., Moura, A. and Pierrard, O. (2021). Impact de la crise COVID-19 sur l'économie luxembourgeoise – Analyses avec les modèles d'équilibre général LU-EAGLE et LOLA. Bulletin BCL 2021-2, pp. 36-51, Central Bank of Luxembourg.

Giordana, G. and Pi Alperin, M.N. (2022). Old age takes its toll: long-run projections of healthrelated public expenditure in Luxembourg. Central Bank of Luxembourg, Working Paper Serie No. 158. Gorelick, P.B., Scuteri, A., Black, S.E., Decarli, C., Greenberg, S.M., Iadecola, C., Launer, L.J., Laurent, S., Lopez, O.L., Nyenhuis, D., Petersen, R.C., Schneider, J.A., Tzourio, C., Arnett, D.K., Bennett, D.A., Chui, H.C., Higashida, R.T., Lindquist, R., Nilsson, P.M., Roman, G.C., Sellke, F.W. and Seshadri, S. (2011). Vascular contributions to cognitive impairment and dementia: a statement for healthcare professionals from the American Heart Association/ American Stroke Association. *Stroke*, Vol. 42, pp. 2672–2713.

Heneka, M.T., Golenbock, D., Latz, E., Morgan, D., Brown, R. (2020). Immediate and long-term consequences of COVID-19 infections for the development of neurological disease. *Alzheimer's Research and Therapy*, Vol. 12(1), pp. 69. DOI:10.1186/s13195-020-00640-3

Hwang, J.M., Kim, J.H., Park, J.S., Chang, M.C. and Park, D. (2020). Neurological diseases as mortality predictive factors for patients with COVID-19: a retrospective cohort study. *Neurological Sciences*, Vol. 41(9), pp. 2317–24. DOI:10.1007/s10072-020-04541-z

Iadecola, C. (2013). The pathobiology of vascular dementia. Neuron, Vol. 80, pp. 844–866.

IGSS, (2020). Rapport Général 2019. Inspection Générale de la Sécurité Sociale, Luxembourg.

in't Veld, B.A., Ruitenberg, A., Hofman, A., Stricker, B.H. and Breteler, M.M. (2001). Antihypertensive drugs and incidence of dementia: the Rotterdam Study. *Neurobiology of Aging*, Vol. 22, pp. 407–412.

Jönsson, L. and Wimo, A. (2009). The Cost of Dementia in Europe: A Review of the Evidence, and Methodological Considerations. *Pharmacoeconomics*, Vol. 27, pp. 391–403.

Kannel, W.B. (1999). Historic perspectives on the relative contributions of diastolic and systolic blood pressure elevation to cardiovascular risk profile. *American Heart Journal*, Vol. 138(3), pp. S205–S210.

Kivipelto, M., Ngandu, T., Laatikainen, T., Winblad, B., Soininen, H. and Tuomilehto, J. (2006). Risk score for the prediction of dementia risk in 20 years among middle-aged people: a longitudinal, population-based study. *Lancet Neurology Journal*, Vol. 5, pp. 735–741.

Knopman, D.S., Petersen, R.C., Cha, R.H., Edland, S.D. and Rocca, W.A. (2006). Incidence and Causes of Nondegenerative Nonvascular Dementia: A Population-Based Study. *Archives of neurology*, Vol. 63(2), pp. 218–221. doi:10.1001/archneur.63.2.218

Leicht, H., König, H-H., Stuhldreher, N., Bachmann, C., Bickel, H., Fuchs, A., Heser, K., Jessen, F., Köhler, M., Luppa, M., Mösch, E., Pentzek, M., Riedel-Heller, S., Scherer, M., Werle, J., Weyerer, S., Wiese, B., Maier, W. and AgeCoDe Study Group. (2013). Predictors of Costs in Dementia in a Longitudinal Perspective. *PLoS ONE*, Vol. 8(7), pp. e70018. DOI:10.1371/journal.pone.0070018

Livingston, G., Huntley, J., Sommerlad, A., Ames, D., Ballard, C., Banerjee, S., Brayne, C., Burns, A., Cohen-Mansfield, J., Cooper, C., Costafreda, S.G., Dias, A., Fox, N., Gitlin, L.N., Howard, R., Kales, H.C., Kivimäki, M., Larson, E.B., Ogunniyi, A., Orgeta, V., Ritchie, K., Rockwood, K., Sampson, E.L., Samus, Q., Schneider, L.S., Selbæk, G., Teri, L. and Mukadam, N. (2020). Dementia prevention, intervention, and care: 2020 report of the Lancet Commission. Lancet, Vol. 396, pp. 413–46. https://doi.org/10.1016/ S0140-6736(20)30367-6

Livingston, G., Katona, C., Roch, B., Guilhaume, C. and Rive, B. (2004). A dependency model for patients with Alzheimer's disease: its validation and relationship to the costs of care. The LASER-AD Study. *Current Medical Research and Opinion*, Vol. 20(7), pp. 1007-1016.

Lopez-Bastida, J., Serrano-Aguilar, P., Perestelo-Perez, L. and Oliva-Moreno, J. (2006). Socialeconomic costs and quality of life of Alzheimer disease in the Canary Islands, Spain. *Neurology*, Vol. 67(12), pp. 2186-2191.

Mahase, E. (2021). Aducanumab: European agency rejects Alzheimer's drug over efficacy and safety concerns. *BMJ*, Vol. 375, #3127. DOI: https://doi.org/10.1136/bmj.n3127

Malter, F. and Börsch-Supan, A. (Eds.) (2015). SHARE Wave 5: Innovations & Methodology. Munich: MEA, Max Planck Institute for Social Law and Social Policy.

Meijer, E., Casanova, M., Kim, H., Llena-Nozal, A. and Lee, J. (2022). Economic costs of dementia in 11 countries in Europe: Estimates from nationally representative cohorts of a panel study. The Lancet Regional Health – Europe, Vol. 20: 100445. https://doi.org/10.1016/j.lanepe.2022.100445

Miners, S., Kehoe, P.G. and Love, S. (2020). Cognitive impact of COVID-19: looking beyond the short term. *Alzheimer's Research and Therapy*, Vol. 12(1):170. DOI:10.1186/s13195-020-00744-w

Mok, V.C.T., Pendlebury, S., Wong, A., Alladi, S., Au, L., Bath, P.M., Biessels, G.J., Chen, C., Cordonnier, C., Dichgans, M., Domingue, J., Gorelick, P.B., Kim, S., Kwok, T., Greenberg, S.M., Jia, J., Kalaria, R., Kivipelto, M., Naegandran, K., Lam, L.C.W., Lam, B.Y.K., Lee, A.T.C., Markus, H.S., O'Brien, J., Pai, M.C., Pantoni, L., Sachdev, P., Skoog, I., Smith, E.E., Srikanth, V., Suh, G.H., Wardlaw, J., Ko, H., Black, S.E. and Scheltens, P. (2020). Tackling challenges in care of Alzheimer's disease and other dementias amid the COVID-19 pandemic, now and in the future. *Alzheimer's & Dementia*, 16(11), pp.1571–81. https://doi.org/10.1002/alz.12143

NICE dementia (2007). A NICE-SCIE guideline on supporting people with dementia and their careers in health and social care. National Clinical Practice guideline number 42. National Collaborating Centre for mental Health. The British Psychological Society and Gaskell.

O'Donnell, O. (2009). Measuring health inequalities in Europe. *Eurohealth*, Vol. 15 (3), pp. 10–14.

Pendlebury, S.T. and Rothwell, P.M. (2009). Prevalence, incidence, and factors associated with pre-stroke and post-stroke dementia: A systematic review and meta-analysis. *Lancet Neurology Journal*, Vol. 8, pp. 1006–1018.

Pi Alperin, M.N. (2016). A multidimensional approach to measure health. Economics Bulletin, Vol. 36(3), pp. 1553-1568.

Reisberg, B., Ferris, S. H., de Leon, M. J. and Crook, T. (1982). The Global Deterioration Scale for Assessment of Primary Degenerative Dementia. *The American Journal of Psychiatry*, Vol. 139, pp. 1136–1139.

Rigaud, A.S., Fagnani, F., Bayle, C., Fagnani, F., Latour, F., Traykov, L. and Forette, F. (2003). Patients with Alzheimer's disease living at home in France: costs and consequences of the disease. *Journal of Geriatric Psychiatry and Neurology*, Vol. 16(3), pp. 140-145.

Savva, G.M. and Stephan, B. (2010). Epidemiological Studies of the Effect of Stroke on Incident Dementia: A Systematic Review. *Stroke*, Vol. 41(1), pp. e41-e46. DOI:10.1161/STROKEAHA.109.559880

Scuvee-Moreau, J., Kurz, X. and Dresse, A. (2002). The economic impact of dementia in Belgium: results of the National Dementia Economic Study (NADES). *Acta Neurologica Belgica*, Vol. 102(3), pp. 104-113.

Sclan, S. and Reisberg, B. (1992). Functional Assessment Staging (FAST) in Alzheimer's Disease: Reliability, Validity, and Ordinality. *International Psychogeriatrics*, Vol. 4(3), pp. 55-69. doi:10.1017/S1041610292001157

Sharma, S.K. (2021). COVID-19 and Dementia. *Annals of Neurosciences*, Vol. 28(1-2), pp. 101-104. DOI: 10.1177/09727531211009420.

Shively, S., Scher, A.I., Perl, D.P. and Diaz-Arrastia, R. (2012). Dementia resulting from traumatic brain injury: what is the pathology? Archives of neurology, Vol. 69(10), pp. 1245-51. doi: 10.1001/archneurol.2011.3747

Taquet, M., Sillett, R., Zhu, L., Mendel, J., Camplisson, I., Dercon, Q. and Harrison, P.J. (2022). Neurological and psychiatric risk trajectories after SARS-CoV-2 infection: an analysis of 2-year retrospective cohort studies including 1284437 patients. Lancet Psychiatry; Vol. 9, pp. 815–27. https://doi.org/10.1016/S2215-0366(22)00260-7

Waldstein, S.R., Manuck, S.B., Ryan, C.M. and Muldoon, M.F. (1991). Neuropsychological correlates of hypertension: review and methodologic considerations. *Psychological Bulletin*, Vol. 110, pp. 451–468.

Wolstenholme, J., Fenn, P., Gray, A., Keene, J., Jacoby, R. and Hope, T. (2002). Estimating the relationship between disease progression and cost of care in dementia. *The British Journal of Psychiatry*, Vol. 181, pp. 36-42.

Xie, J., Brayne, C. and Matthews, F.E. (2008). Survival Times in People with Dementia: Analysis from Population Based Cohort Study with 14 Year Follow-Up. *BMJ*, Vol. 336, pp. 258-262. DOI:10.1136/bmj.39433.616678.25

Zimmerman, S., Sloane, P.D., Katz, P.R., Kunze, M., O'Neil, K. and Resnick, B. (2020). The need to include assisted living in responding to the COVID-19 pandemic. *Journal of the American Medical Directors Association*, Vol. 21, pp. 572–575.

Appendix A: Average marginal effects (AMEs)

Eunlanotom, variablaa	Average	AMEs by age							
Explanatory variables	AME	50	60	70	80	90	100		
		Dem	nographic chara	cteristics					
Age	0.0006***								
Gender (RG [♠] : F)	0.0404***	0.0176***	0.0387***	0.0520***	0.0478***	0.0301***	0.0117***		
Nationality (RG: Luxem	bourgish)								
Portuguese	-0.0478***	-0.0169***	-0.0403***	-0.0608***	-0.0640***	-0.0471***	-0.0219***		
Other	-0.0446***	-0.0158***	-0.0376***	-0.0567***	-0.0597***	-0.0439***	-0.0204***		
		Не	alth-related be	haviour					
Alcohol consumption	0.0037***	0.0013***	0.0032***	0.0048***	0.0050***	0.0037***	0.0017***		
No physical exercise	0.0099***	0.0035***	0.0084***	0.0126***	0.0133***	0.0097***	0.0045***		
•		(General health :	status					
Bad health status	0.0315***	0.0112***	0.0266***	0.0401***	0.0422***	0.0310***	0.0144***		
			Comorbiditi	es					
Hypertension	0.0015***	0.0005***	0.0013***	0.0019***	0.0020***	0.0015***	0.0007***		
Diabetes	0.0053***	0.0019***	0.0044***	0.0067***	0.0070***	0.0052***	0.0024***		
		Socio	-economic cha	racteristics					
Education level (ISCED	-97) – Referen	ce group Code	0						
code 1	0.0384***	0.0145***	0.0335***	0.0497***	0.0521***	0.0385***	0.0181***		
code 2	-0.0011	-0.0003	-0.0009	-0.0014	-0.0015	-0.0010	-0.0004		
code 3	0.0071***	0.0024***	0.0060***	0.0094***	0.0098***	0.0069***	0.0029***		
code 4	0.0070***	0.0024***	0.0060***	0.0093***	0.0097***	0.0068***	0.0029***		
code 5 + 6	0.0065***	0.0022***	0.0055***	0.0086***	0.0090***	0.0063***	0.0027***		
		Ch	ildhood circum	istances					
Childhood financial situ	uation (RG: Co	mfortable)							
Average	0.0092***	0.0032***	0.0077***	0.0117***	0.0123***	0.0090***	0.0041***		
Poor	0.0088***	0.0031***	0.0074***	0.0112***	0.0118***	0.0086***	0.0039***		
Variable	-0.0002	-0.0001	-0.0002	-0.0003	-0.0003	-0.0002	-0.0001		
Parents longevity									
Father	-0.0003***	-0.0001***	-0.0003***	-0.0004***	-0.0004***	-0.0003***	-0.0001***		
Mother	0.0001**	0.0000***	0.0001***	0.0002***	0.0002***	0.0001***	0.0001***		
Observations	1542								

Table A.1: AMEs on the probability of suffering a Stroke

Notes: * p<0.05, ** p<0.01, *** p<0.001. *RG: Reference Group. F: Female; M: Male. The International Standard Classification of Education (ISCED-97) levels are: Level 0: Pre-primary education; Level 1: Primary education or first stage of basic education; Level 2: Lower secondary or second stage of basic education; Level 3: (Upper) secondary education; Level 4: Post-secondary non-tertiary education; Level 5: First stage of tertiary education; and Level 6: Second stage of tertiary education. AME for Having the Belgium, French or German nationality, Smoking, and Obesity could not be estimated because not enough observations in these groups.

Table A.1 lists the variables included in the vectors for Stroke as well as the associated marginal effects (AME) on the probability of having been affected by a stroke (henceforth, "stroke probability"). For instance, one year of aging raises the stroke probability by 0.0006 on average. Compared to women, being a man increases stroke probability in all ages by 0.0404 on average. Education attainment increases stroke probability at all educational levels but decreases on average in upper levels.

Table A.1 also shows that, on average, declining health¹⁵, higher hypertension, diabetes, higher alcohol consumption, and less physical activity increase stroke probability. Compared with individuals with a comfortable financial situation during childhood, having an average and poor

¹⁵ Individuals' health status was measure using the multidimensional approach of Pi Alperin (2016), which relies on the aggregation of several health conditions reflecting various aspects of mental and physical health into a synthetic health indicator.

financial situation increases the stroke probability by 0.0092 and by 0.0088 on average, respectively.

Explanatory	Average	Gender				s by age		
variables	AME	Gender	50	60	70	80	90	100
			Demograph	ic characteris	stics			
Age	0.0011***							
Gender (RG [♠] : F)	0.0045***		0.000	0.002**	0.002	-0.017***	-0.036***	-0.051***
Nationality (RG: Lux	embourgish)							
Portuguese	0.0027	F	0.001*	0.002*	0.003*	0.006*	0.006*	0.005*
Portuguese	0.0027	Μ	0.000*	0.001*	0.003*	0.007*	0.009*	0.008*
Other	-0.0035*	F	-0.002**	-0.002**	-0.004**	-0.008**	-0.008**	-0.006**
Other	-0.0033	М	-0.001**	-0.002**	-0.004**	-0.009**	-0.012**	-0.010**
			Health-rel	lated behavio	ur			
Alcohol	0.0120***	F	-0.003***	0.001	0.012***	0.043***	0.066***	0.069***
consumption habits	0.0129***	М	0.005***	0.010***	0.016***	0.013***	-0.010**	-0.032***
Physical exercise	0.015(***	F	0.003***	0.008***	0.019***	0.047***	0.060***	0.056***
(absence of)	0.0156***	М	0.002***	0.006***	0.014***	0.027***	0.035***	0.028***
	0.01.01.000	F	0.008***	-0.001	-0.023***	-0.085***	-0.133***	-0.140***
Smoking habits	-0.0161***	М	0.006***	0.010***	0.010***	-0.010**	-0.054***	-0.082***
	0.0050+++	F	-0.001	-0.003***	-0.007***	-0.017***	-0.022***	-0.021***
Obesity (BMI>30)	-0.0050***	М	0.001***	0.002***	0.000	-0.012***	-0.031***	-0.039***
				health status				
		F	-0.017***	-0.002**	0.037***	0.148***	0.239***	0.254***
Bad health status	0.0428***	M	0.017	0.023***	0.042***	0.058***	0.038***	-0.002
		141		orbidities	0.012	0.000	0.050	0.002
Hypertension		F	-0.022***	-0.021***	-0.015***	0.012***	0.057***	0.079***
	0.0013***	M	-0.022	-0.002***	0.001	0.012	0.028***	0.079
		F	0.000	0.002***	0.001	0.020***	0.028***	0.030***
Diabetes	-0.0069***		-0.009***	-0.019***	-0.035***	-0.044***	-0.021***	0.027***
Stroke -0.008		M F					0.047***	0.075***
	-0.0087***	г М	-0.027*** -0.016***	-0.027*** -0.029***	-0.025*** -0.034***	-0.001 0.008***	0.04/***	0.075***
		IVI				0.008	0.120	0.190
		1 10	Socio-econor	mic character	istics			
Education level (ISCI	2D-9/) - RG		0.02(***	0.022***	0.057***	0.007***	0.07(***	0.05(***
Level 1	-0.0446***	F	-0.026***	-0.033***	-0.057***	-0.087***	-0.076***	-0.056***
		M	-0.007***	-0.021***	-0.059***	-0.128***	-0.170***	-0.145***
Level 2	-0.0493***	F	-0.028***	-0.035***	-0.062***	-0.098***	-0.087***	-0.065***
		M	-0.008***	-0.024***	-0.065***	-0.140***	-0.188***	-0.160***
Level 3	-0.0543***	F	-0.030***	-0.038***	-0.068***	-0.109***	-0.100***	-0.075***
		М	-0.009***	-0.026***	-0.071***	-0.152***	-0.205***	-0.174***
Levels $5+6$	-0.0573***	F	-0.031***	-0.040***	-0.071***	-0.116***	-0.109***	-0.082***
		М	-0.009***	-0.027***	-0.074***	-0.159***	-0.215***	-0.183***
Current job situation	(RG: Retired)							
Employed /	0.007*	F	0.002*	0.004*	0.007*	0.014*	0.015**	0.012**
Independant		М	0.001**	0.003*	0.007*	0.015*	0.021*	0.018*
Disable	0.035***	F	0.016***	0.023***	0.039***	0.067***	0.065***	0.050***
Disaule	0.000	М	0.005***	0.015***	0.041***	0.088***	0.117***	0.099***
Housekeeper	0.006***	F	0.002***	0.004***	0.007***	0.013***	0.015***	0.012***
	0.000	М	0.001***	0.003***	0.007***	0.015***	0.020***	0.017***
Other	0.039***	F	0.019***	0.026***	0.044***	0.075***	0.072***	0.055***
- ulvi	0.057	М	0.006***	0.017***	0.046***	0.100***	0.132***	0.112***
			Childhood	l circumstanc	es			
Parents longevity								
	0 0002***	F	0.000***	0.000***	0.000***	0.001***	0.001***	0.001***
Father / Mother	0.0003***	М	0.000***	0.000***	0.000***	0.001***	0.001***	0.001***

Table A.2: AMEs on the probability of suffering from Alzheimer Disease

Note: * p<0.05, ** p<0.01, *** p<0.001; *RG refers to the Reference Group; F refers to Female; M refers to Male. AME values for Father and Mother longevity are the same; AME for Education Level 4, Having the Belgium, French or German nationality, and Unemployed could not be estimated because not enough observations in these groups.

Table A.2 lists the variables included in the vectors for AD as well as the associated marginal effects on the probability of having been affected by the AD (henceforth, "AD probability"). For instance, one year of aging raises the AD probability by 0.0011 on average. Compared to women, being a man increases AD probability for individuals younger than 80 years old (especially at 60 years old), but decreases it for individuals aged 80 and more. Education attainment beyond pre-primary education reduces AD probability by around 5 percentage points (ppts) on average. This value increases with age and is more important for men than for women at 60 years old and beyond.

Table A.2 also shows that, on average, declining health, higher hypertension, higher alcohol consumption, and less physical activity increase AD probability. Likewise, on average, risks of diabetes, stroke and obesity, reduce AD probability. Looking at the role of age and gender on AMEs, uncovers the effect of aging with the risk of diabetes and stroke increasing AD probability for oldest men and women. Table A.2 further shows that, for instance, a one point increase of the risk of stroke, raises AD probability by up to 12 ppts and 19 ppts respectively for individuals aged 90 and 100 but reduces it for younger.

Appendix B: Stages information in SHARE on individual's mental conditions, orientation, cognitive functioning, and limitations on daily activities

			XX71 : 1 (1 :)				
Stage 1: Mild			Which month it is				
	Orientation	Having difficulties	Which year it is				
	onentation	to distinguish	What day of the week it is				
dementia			Which day of the month it is				
dementia			Suffering at least from five symptoms included in				
	Suffering from Depre	ession	the EuroD scale				
			Which month it is				
		Having difficulties	Which year it is				
	Orientation	to distinguish	What day of the week it is				
		Ũ	Which day of the month it is				
			Suffering at least from five symptoms included in				
Stage 2:	Suffering from Depre	ession	the EuroD scale				
Moderate			Doctor told the patient she/he had affective or				
dementia	Suffering from Anxie	ety	emotional disorders, including anxiety, nervous or				
	_	-	psychiatric problems				
	Having difficulties	Shopping for grocerie	es				
	with these activities	Managing money, su	ch as paying bills and keeping track of expenses				
	for more than three Dressing including pu		utting on shoes and socks				
	months	Diessing, metuding p	g, including putting on shoes and socks				
	Orientation		Which month it is				
		Having difficulties to distinguish	Which year it is				
			What day of the week it is				
			Which day of the month it is				
	Suffering from Depre	ession	Suffering at least from five symptoms included in				
	Surfering from Depre	5551011	the EuroD scale				
			Doctor told the patient she/he had affective or				
	Suffering from Anxie	ety	emotional disorders, including anxiety, nervous o				
Stage 3:			psychiatric problems				
Severe		Shopping for grocerie					
dementia			ch as paying bills and keeping track of expenses				
	Having difficulties		outting on shoes and socks				
	with these activities for more than three months	Using the toilet, including getting up or down					
		Bathing or showering					
		Eating, such as cutting up tour food					
		Walking across a room					
		Doing personal laundry					
		Taking medication					
	Cognitive functioning	σ	Ten words list learning first trial				
		5	Ten words list learning delayed trial				

Source: Information available in SHARE



2, boulevard Royal L-2983 Luxembourg

Tél.: +352 4774-1 Fax: +352 4774 4910

www.bcl.lu • info@bcl.lu